# How Police Behavior Shapes Perceptions of Protests: Evidence from Black Lives Matter \*

Ariel White, Jasmine English, and Laurel Eckhouse May 31, 2024

#### Abstract

As Black Lives Matter protests swept across the United States in recent years, protesters encountered a mix of police reactions: some news reports describe police in military gear and widespread arrests, while others report minimal police involvement. In this paper, we develop an original dataset of BLM protests and show, first, that police reactions varied widely, even when comparing protests with similar messages and tactics. We then investigate this variation with a survey experiment, and find that observers are more likely to describe protesters as violent when a protest is met with a heavy police presence. These findings highlight the role of the police in shaping public perceptions of violence and social movements, and extend a growing body of empirical research on BLM by shifting the focus from protest activity to the impact of protest policing.

Word Count: 6658

<sup>\*</sup>For research assistance, we thank Diana Camilla Valerio, Kelechi Alfredi-Igbokwe, Mackenzie Biven, Andrew Kruse, Avery Nguyen, Rob Pressel, Ashley Ann Thompson, Kathryn Treder, Sarah Vu, and Anna Weissman.

## 1 Introduction

After Michael Brown, an unarmed Black teenager, was shot by a police officer in Ferguson, Missouri in August 2014, protests erupted in Ferguson and spread across the nation. These protests occurred under the banner of Black Lives Matter (BLM), a loosely connected social movement focused on a mix of national and local political issues (Foran, 2015; Lowery, 2016). The movement returned to the national headlines after the murder of George Floyd in May 2020, which sparked additional waves of protests that continued through 2021 (Buchanan, Bui and Patel, 2020).

Protesters across the United States encountered widely divergent responses from the police. In December 2014, for instance, San Francisco Magazine highlighted a "tale of two pictures": in Richmond, California, police chief Richard Magnus joined demonstrators and held a "#BLACKLIVESMATTER" sign, while just several days later in Oakland, an undercover officer pointed a gun directly at protesters (Lucas, 2014). Events from Buffalo, New York in June 2020 tell a similar story: some police officers knelt with demonstrators, while reports showed police pushing an elderly protester to the ground the very next day (ABC, 2020; NPR, 2020).

A closer look at the data suggests that this variation was not constrained to high profile examples. In the first section of this paper, we present a newly-collected dataset of police behavior at over one thousand Black Lives Matter protests between 2014 and 2017. With this dataset, we offer new descriptive evidence that police responses to these protests varied widely, even when comparing protests with similar messages and tactics.

In the second part of the paper, we investigate the implications of this variation in protest policing. Specifically, we draw on research on the subjectiveness of perceptions of violence (Manekin and Mitts, 2021; Edwards and Arnon, 2019), and the success of nonviolent resistance (Chenoweth and Stephan, 2014; Chenoweth and Cunningham, 2013), to examine whether protest policing can create perceptions of violence and depress public support for BLM protests. We test this argument with a survey experiment conducted in April 2022. The

experiment presented respondents with a news article about a BLM protest and manipulated the description of the police response. We find that when news of a protest is accompanied by a photo of a large and armed police deployment, readers are more likely to describe the protest as violent, and more likely to ascribe violent and trouble-making intentions to protest participants. This finding underscores how protest policing decisions contribute to and shape perceptions of protest violence. In an exploratory investigation of racial heterogeneity, we also find that white respondents are more responsive to images of a heavy police presence at a protest than non-white respondents, and that Black respondents appear non-responsive to the heavy police presence cue. These results build on research that finds racial differences in perceptions of the police (Tuch and Weitzer, 1997; Jefferson, Neuner and Pasek, 2021) and public opinion after protests (Enos, Kaufman and Sands, 2019; Carey and Cisneros, 2023; Davenport, McDermott and Armstrong, 2018).

These descriptive and experimental findings make several contributions to literatures on social movements, policing, and BLM. First, we extend a growing literature on the mutability of perceptions of violence. This literature demonstrates how the mass public's view of protests depends on the partisan, ethnic, and racial identities of protesters (Manekin and Mitts, 2021; Hsiao and Radnitz, 2021; Edwards and Arnon, 2019; Peay and Camarillo, 2021), and on media coverage and framing (Arora, Phoenix and Delshad, 2019; Phelps and Hamilton, 2021; Kilgo and Harlow, 2019). We extend this literature by showing how the police can play a similar framing role: protest policing provides cues about the nature of the protest, and may thus lead observers to infer information about the violence and intentions of protesters, regardless of their actual behavior.

Second, our findings contribute to research which finds that nonviolence is more effective than violence in achieving social and political change (Chenoweth and Stephan, 2011; Nepstad, 2015). Explanations for this finding emphasize that nonviolence lowers barriers to participation and attracts more domestic and international support (Chenoweth and Stephan, 2011, 2014). Our findings suggest that the police play an important role in creating

perceptions of violence, and thus, that the police may have far-reaching effects on movement success regardless of actual levels of violence. This finding runs up against the argument that police violence generates public sympathy and support for nonviolent protesters (Wasow, 2020), and suggests that armed police deployments can undercut this response if their presence creates the perception of protester violence. More broadly, this finding underscores the point that public perceptions of violence can differ from observed levels of violence. If the mechanism between nonviolence and movement success runs through public opinion, scholars (and social movement actors) may want to consider that perceptions of "violence" or "nonviolence" can differ from observed violence, and specifically, that perceptions of violence can exist in the absence of violent tactics.

Third, our findings contribute to research on policing by showing that police are important strategic actors in the construction of narratives about protests and social movements. Law enforcement organizations frequently enter the realm of politics, though they often avoid characterizing their actions as political (Huey and Hryniewicz, 2012). These organizations take explicit political action, like donating to politicians or lobbying on specific bills, as well as less overt actions, like press releases or videos with positive portrayals of officers (Sieg and Wang, 2013; Page, 2011; O'Connor, 2022; Cheng, 2021). We argue that protest policing should be viewed as another form of political action, one with repercussions for public opinion and social movements. This finding has more than theoretical relevance: political actors seeking to protect social movements' political rights may want to incorporate these framing effects into their decisions about protest policing. In recent years, elected officials at the state and city levels have used both legislation and litigation to introduce restrictions on how police can respond to protest actions (see, for example, the recent court settlement restricting "kettling" by the NYPD, requiring graduated protest response, and imposing an official to oversee protest-policing decisions), and these findings illustrate the importance of such actions not only in protecting individual protesters from mistreatment but also in limiting the potential for strategic police action to shape public opinion of protest movements.

Finally, we contribute substantively and empirically to the study of BLM. While most recent empirical research has focused on the dynamics and consequences of protests (Williamson, Trump and Einstein, 2018; Reny and Newman, 2021; Drakulich and Denver, 2022), we emphasize instead the enormous variation in protest policing. On a substantive front, this leads us to develop a new police-driven explanation for public perceptions of protests. Empirically, we present a new dataset of Black Lives Matter protests between 2014 and 2017. This dataset provides details about over 1,000 protests (timing, size, tactics), alongside measures of police reactions to these protests. These data provide more fine-grained and geographically complete information about BLM protests than is currently available. The dataset is available with the replication materials, and we hope it will serve as a resource for future empirical research on BLM.

# 2 Descriptive Data on BLM Protests and Policing

We motivate this project with a descriptive look at Black Lives Matter protests from mid-2014 to early 2017. We introduce here a dataset that provides a detailed look at what happened at over a thousand street protests during the first few years of large-scale BLM protest mobilization, bringing together basic description of protest details (timing, size, tactics, etc.) with measures of police reactions to those protests. Collecting these various features required time-consuming examination of many news and social media sources, but it allows for a more comprehensive look at protest policing than a single source could have provided. This rich and multifaceted dataset lets us examine variation in protest policing within one key social movement, noting where otherwise-similar protests (affiliated with the same movement, responding to the same events, often occurring on the same dates) nevertheless face drastically-different police responses. In addition to allowing us to document the range of police responses to the BLM movement across the United States, we hope it will be useful to researchers seeking to examine other features of BLM protests, perhaps in

conjunction with more recent protest datasets collected by the Crowd Counting Consortium and others (Consortium, 2023).

In constructing the dataset used for this analysis, we started from a database of protests compiled by Alisa Robinson via her own research and crowdsourcing (Robinson, 2017). This database includes protests covered in both national and local news outlets across the country, as well as some protests documented only by social media posts by participants, capturing events that would be missed by searching a single newspaper or database. We then trimmed this database to focus on public street protests (omitting actions like NFL players taking a knee), and edited it (correcting placenames and dates with typographical errors, and expanding brief multi-city entries into multiple rows of the dataset). We next undertook a process of investigating each protest through searches for relevant newspaper articles and manually coding various protest characteristics, including measures of police action (police presence, arrests, crowd control measures) and other background characteristics of the protest (whether a protest occurred after dark, whether it was organized by clergy, whether it involved a highway shutdown or other traffic disruption, etc.). Section 1 of the Supporting Information provides more details on the coding process, as well as our coding instructions (including detailed definitions of all the variables we code about each protest).

Within this dataset, we observe over 1,000 Black Lives Matter protests across the United States between July 2014 and March 2017. For over 90% of these protests, we are able to code the approximate size of the protest as well as details about police presence, and for most protests we are also able to record details about protest tactics, such as whether the protest took place at night and whether it involved a highway shutdown. This new dataset provides a valuable window into the BLM protests and the breadth of police responses.

Figure 1 maps the protests in the dataset and gives a sense of how widespread BLM protests were in this period. We observe protests in 45 states and Washington DC, with many metropolitan areas seeing repeated protests. These protests were a nearby occurrence for many people: in the second half of 2014 alone, over one-third of the population had a

# Black Lives Matter Protests, July 2014-March 2017

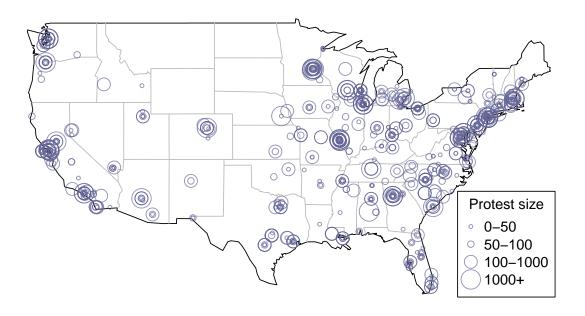


Figure 1: Protest locations in contiguous United States, with point sizes scaled by approximate protest size.

protest in their county, and over 70% had a protest in their own or a neighboring county.

### 2.1 Variation in BLM Protest Policing

These widespread protests provided ample opportunity for Americans to develop opinions about the Black Lives Matter movement. Importantly, the movement also provided the public with a range of protest images. On August 14, 2014, for example, 88 cities held vigils to observe the "National Moment of Silence for Victims of Police Brutality." In most cases, people marched or stood quietly with little to no visible police presence. In other cases, however, the police pursued a more visible and forceful response: after the vigil in Minneapolis, for instance, a woman was arrested and placed in a squad car for a supposed violation of traffic laws, prompting a demonstration at the police station (Collins, 2014). In New York, protesters used social media to warn each other about police using "kettling" tactics on demonstrators in enclosed areas (Capps, 2014).

Subsequent waves of protest paint a similar picture: despite reacting to the same events with the same message and tactics, protesters across the country received varied responses from the police. On average, two-thirds of protest events in our dataset saw some police presence, with 17% seeing at least one arrest and 14% seeing police deploying some sort of crowd control measures.<sup>1</sup> Even within the same type of event, such as the 2014 National Moment of Silence or the nationwide protests following the non-indictment of Darren Wilson for killing Michael Brown, we see broad variation in whether police appear at protests and whether they take further actions.

What explains this variation in protest policing? A rich literature in sociology, criminology, and political science describes the determinants of police response to protest action, and our analysis of this BLM dataset includes variables intended to capture some of those known predictors. Existing work would predict both heavy policing of system-challenging protests such as Black Lives Matter demonstrations, with particularly harsh treatment of

<sup>&</sup>lt;sup>1</sup>Table A3 in the Supporting Information provides more summary statistics by protest type.

unruly protests or those using extreme tactics, as well as larger protests and those with more Black participants (Earl and Soule, 2006; Soule and Davenport, 2009; Davenport, Soule and Armstrong, 2011; Reynolds-Stenson, 2018).

Table 1 uses the protest dataset to examine variation in police behavior. Specifically, we explore whether protest characteristics predict police presence at a protest (columns 1-2), arrests at a protest (columns 3-4), and use of crowd control tactics (columns 5-6).<sup>2</sup> Observation counts vary across specifications due to some missingness in both protest characteristics (notably protester race) and outcome variables. These data show that some protest features are associated with police responses in ways consistent with past research: when protesters block highways or protest in the evening, for instance, protests are more likely to be met with police presence and arrests. Similarly, protests with some "other disruption" (e.g., protesters blocking local traffic or chaining themselves to objects) were more likely to prompt police presence, arrests, and crowd control tactics. And larger protests of 1000 or more people are more likely to see police presence than smaller gatherings.<sup>3</sup>

However, the most striking feature of Table 1 is that protest characteristics explain only a fraction of the variance in protest policing. In none of these models does the  $r^2$  exceed .3. Even when we use state fixed effects to compare police departments in the same state, this variation in police responses is poorly explained by protest tactics (table shown in SI Section 2).<sup>4</sup> These findings then, suggest that police departments exercised significant discretion in their responses to BLM protests, and that this discretion yielded very different protest experiences in different places. In addition to shaping the experiences of people who

<sup>&</sup>lt;sup>2</sup>We asked coders to track whether police used crowd control measures such as riot gear, barricades, or tear gas. The most commonly-reported measure was police wearing riot gear, but coders also recorded the use of barricades, batons, horses, dogs, tear gas, and other materials and tactics.

<sup>&</sup>lt;sup>3</sup>We do not see more intense policing of protests with Black participants (see null/negative coefficients on the "Majority-Black Protesters" indicator variable) as past work might have predicted (Davenport, Soule and Armstrong, 2011). We note that the measure of protester composition here is quite coarse and is noisily-estimated based on crowd descriptions and photos from news coverage. Similarly, we do not see consistently harsher policing of protests specifically focused on policing ("policing-focused protest") rather than other aspects of racial injustice.

<sup>&</sup>lt;sup>4</sup>In additional analyses in the SI, we also add in details about injuries to protesters and police, though we note these variables are likely post-treatment to policing choices.

attended these protests and may have faced arrest or worse depending on police decisions, we hypothesize that harsher police responses can shape public perceptions of the protest and of the broader movement it represents.

We should note, here, that there are several aspects of the interaction between protests and police responses that we cannot analyze with these data. For instance, given the nature of the data, we treat protest policing as an outcome that may be affected by observable characteristics of the protest but is otherwise independent of how the protest unfolds. However, protesters and police may influence each other within a single protest event: for example, the presence of police may spark a disturbance among protesters, which may lead to an arrest, which may spark more disturbance, which may lead to crowd control measures. Although we cannot account for these kinds of dynamic interactions with this dataset, we focus here on what the data do reveal: that there exists meaningful variation in the observable characteristics of protest policing responses.<sup>5</sup>. In what follows, we turn to a survey experiment in an attempt to isolate the implications of this variation for observers.

# 3 Protests, Policing, and Public Opinion

In the previous section, we used a large dataset of BLM protests to show that police departments exercised significant discretion in their responses to protests between 2014 and 2017. Data from more recent waves of protests paint a similar picture: despite the fact that BLM demonstrations were overwhelmingly peaceful, more than 9% were met with government intervention in 2020 (ACLED, 2020). Moreover, these data show that the police used force—like tear gas, rubber bullets, pepper spray, and batons—in over half of the protests in which they intervened. Overall, then, these data indicate that police departments used their discretion to take a disproportionately heavy-handed approach to the protests.

<sup>&</sup>lt;sup>5</sup>Or at least, that there exists meaningful variation in observable characteristics of protest policing *as covered by the media*. Media coverage of protest events may differ from the actual events of the protest. However, this media coverage is itself a worthy object of study: news stories are most observers' primary exposure to protest events and are thus central to how the public learns about protests.

Table 1: Protest Characteristics and Police Response

	Dependent variable:					
	Any Police Presence		Any Arrests Made		Crowd Control Measures	
	(1)	(2)	(3)	(4)	(5)	(6)
Highway Blockage	0.124*	0.089	0.182*	0.169*	0.104*	0.090
	(0.052)	(0.059)	(0.042)	(0.050)	(0.041)	(0.047)
Other Disruption	0.352*	0.315*	0.207*	$0.195^{*}$	0.089*	0.076*
	(0.030)	(0.033)	(0.024)	(0.028)	(0.023)	(0.027)
After Dark	0.076*	0.084*	0.055*	0.055	0.122*	0.129*
	(0.030)	(0.033)	(0.024)	(0.028)	(0.023)	(0.027)
Protest Size Under 50		$-0.219^*$		-0.081		$-0.164^{*}$
		(0.059)		(0.050)		(0.048)
Protest Size 50-100		$-0.143^*$		-0.062		$-0.109^*$
		(0.060)		(0.050)		(0.048)
Protest Size 100-1000		-0.051		-0.072		-0.062
		(0.056)		(0.048)		(0.045)
Majority-Black Protesters		-0.017		-0.034		-0.007
		(0.031)		(0.026)		(0.025)
Policing-focused Protest		0.025		-0.035		-0.074*
		(0.044)		(0.038)		(0.037)
Constant	0.504*	0.628*	0.052*	0.171*	0.049*	0.230*
	(0.019)	(0.064)	(0.015)	(0.055)	(0.015)	(0.052)
State FE	No	No	No	No	No	No
Observations	977	778	980	780	951	767
$\mathbb{R}^2$	0.177	0.207	0.132	0.125	0.074	0.101
Adjusted R <sup>2</sup>	0.174	0.199	0.129	0.116	0.071	0.092

*Note:* \*p<0.05

What are the implications of this use of discretion? Beyond their effect on protesters and protest dynamics (Davenport, 2007; Siegel, 2011; Young, 2019; Steinert-Threlkeld, Chan and Joo, 2022), we suggest, in what follows, that police responses can shape mass public opinion on the protests and the broader BLM movement. Specifically, we propose that large deployments or heavily armed police can create the perception of protest violence, regardless of the actual tactics or behavior of protesters. Importantly, this test coheres with a key feature of the polling data on BLM: namely, the fact that BLM protesters were disproportionately viewed as violent, despite the overwhelmingly peaceful nature of the demonstrations (FiveThirtyEight, 2020; Chenoweth and Pressman, 2020).

Theoretically, this argument builds on recent work on the mutability of perceptions of protests. One strand of this literature highlights how public perceptions of protests depend on the partisan, ethnic, and racial identities of protesters. Manekin and Mitts (2021), for instance, show that nonviolent resistance by ethnic minorities is perceived as more violent than identical resistance by ethnic majorities. Peay and Camarillo (2021) find that protests with all Black participants are perceived to be more likely to end in violence than more diverse demonstrations. Similarly, Hsiao and Radnitz (2021) show that people perceive higher levels of violence in protests by partisan outgroups.

A second strand of this literature demonstrates the role of media framing in shaping elite and mass attitudes about protests (Arora, Phoenix and Delshad, 2019). In a study of BLM protests, for example, Kilgo and Mourao (2021) find that media frames that emphasize disruptive or violent protest incidents can have damaging effects on perceptions of the movement. Edwards and Arnon (2019) show that public perceptions of whether a protest is violent shift based on the framing of the types of protest action and the identities of participants. Wasow (2020), similarly, finds that positive mainstream media coverage of civil rights protesters in the 1960s tilted public opinion and policy making in their favor.

We argue that the presence and behavior of police can play a similar framing role by providing cues about the nature of the protest. Specifically, we propose that news coverage of protests with heavy police deployments and tactics (riot gear, tanks, tear gas, etc.) may lead observers to infer that the protest is violent, regardless of the actual behavior of protesters. This argument generates the following hypothesis:

H1: Protests met with a heavy police presence are more likely to be perceived as violent than identical protests without a heavy police presence.

We also expect protest policing to affect public support for the broader movement. This argument builds on an extensive literature suggesting that nonviolent campaigns are more likely to achieve their goals than violent campaigns (Chenoweth and Stephan, 2011). The proposed explanation for the effectiveness of nonviolent resistance centers on the appeal of nonviolence: nonviolent campaigns are thought to reduce barriers to participation and attract more domestic and international support than their violent counterparts (Chenoweth and Stephan, 2011; Nepstad, 2015; Chenoweth and Cunningham, 2013).

Recent experimental evidence supports this mechanism by showing that violence reduces public support for protesters and social movements (Huff and Kruszewska, 2016; Feinberg, Willer and Kovacheff, 2020; Muñoz and Anduiza, 2019; Orazani and Leidner, 2019). Dahlum, Pinckney, and Wig (2022), for instance, conduct a survey experiment in 33 countries and find that nonviolent tactics strongly increase movement support relative to violent tactics. Arves, Cunningham, and McCulloch (2019) examine the impact of rebel behaviors on American public opinion and find that the use of terrorism decreases public support. Simpson, Willer, and Feinberg (2018) find that the use of violence in antiracist protests against white nationalists reduces public support for protesters. This experimental literature, then, provides compelling support for the mobilizing effects and success of nonviolent movements.

Building on this literature and our first hypothesis, we argue that protest policing may have more far-reaching effects on the movement's ability to mobilize support. Specifically, we propose that if police presence can create the perception of violence, so too may it undermine public support for the movement. We specify this second hypothesis as follows:

H2: Protests met with a heavy police presence are more likely to reduce public support for the broader protest movement than identical protests without a heavy police presence.

This hypothesis qualifies the argument that repression generates sympathy and support for nonviolent protesters (Wasow, 2020), and suggests that heavily armed or large police deployments may undercut this sympathetic response from the public if they create the perception of protest violence. In line with our proposed mechanism, polling data shows that public support for BLM peaked when the 2020 protests were first reported and declined sharply after (Civiqs, 2023).

# 4 Survey Experiment

### 4.1 Study Design

To test our hypotheses, we conducted an online survey experiment in April 2022. We recruited a diverse sample of 2710 US-based respondents through Prolific. The experiment presented respondents with a realistic news story about a BLM protest. In the news story, we randomly varied the police response to a BLM protest, while holding constant all other information about the demonstration (Figure 2). Some respondents were presented with a news story describing a march and an image of non-violent protesters (Figure 3), while other respondents received the news story, the same image of non-violent protesters, and an additional sentence about and image of armed police standing behind barricades at the protest (Figure 4). The italicized text in Figure 2 indicates the heavy police presence condition. Respondents were randomly assigned to one of these conditions with equal probability.

We do not explicitly describe the protest as peaceful because news stories do not often

#### Figure 2: News Article Vignette

Protesters rallied in front of City Hall on May 2 after a young man died in police custody, demanding action by city officials. Local organizers and members of the Black Lives Matter movement are asking that charges be brought against officers, since the man died of an injury suffered after his arrest. The crowds began to assemble around noon near the site of the man's arrest, then marched to City Hall. *Police responded with a large deployment*.

Figure 3: Control Condition Image



Figure 4: Treatment Condition Images





report that a protest was unequivocally peaceful.<sup>6</sup> Instead, we provide a vignette without images or descriptions of specific protest violence. This approach resembles a common kind

<sup>&</sup>lt;sup>6</sup>For example, in their content analysis of portrayals of Black Lives Matter protests by mainstream and cable news networks, Brown and Mourão (2022) find that only 4.9% of news headlines explicitly describe protesters as peaceful. To check this point, we also examined a random sample of 20 news articles from the dataset introduced in Section 2. All news articles in the sample described protests that appeared generally nonviolent (i.e, no article described violence on the part of protesters). However, only 8 of the 20 news articles explicitly described the protest as "peaceful" anywhere in the text. As such, this exercise suggests that our treatment is the modal approach.

of protest news story: accounts of non-extreme interactions between protesters and police that leave some room for interpretation by observers. This approach also resembles recent research in political science that uses newspaper articles about protests to experimentally examine public reactions to protests (Manekin and Mitts, 2021; Naunov, 2024).

We then asked outcome questions relating to our two hypotheses: perceptions of protester violence (H1) and support for BLM protests (H2). We measured perceptions of violence by asking respondents whether they agreed or disagreed with three statements on a five-point Likert scale: "The event in question was violent," "The protesters had violent intentions," and "These protesters were out to cause trouble." We measured support for BLM protests (as portrayed in the vignette) with four measures. First, we asked respondents whether they agreed or disagreed with the statements (1) "I would consider getting involved with a group who supported causes similar to those of the protesters" and (2) "I support these protesters" on a five-point Likert scale. Then, we asked respondents to indicate their willingness to (3) "Go to a protest like this one" and (4) "Post something positive about a protest like this on social media" on a scale from 1–100, where 0 means that a respondent would "absolutely not take that action" and 100 means that a respondent would "definitely take that action."

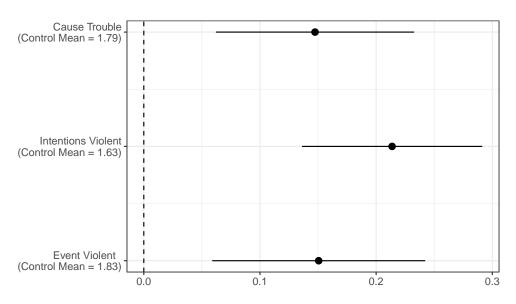
# 4.2 Experimental Results

We present the estimated effects of our "heavy police response" treatment condition on two sets of outcome measures in turn, analyzing the experiment as described in a pre-analysis plan filed with the [**REDACTED**] registry before the experiment was fielded.<sup>7</sup>

Figure 5 reports the estimated effects of a heavy police response on perceptions of protest violence. Consistent with Hypothesis 1, the figure shows that the presence of armed police increases the perception that protesters are "out to cause trouble" substantially. The mean score on this item for those shown the news article with an image of a large police deployment is .15 points higher (on a 1-5 scale) than the mean for those shown the control article. For

<sup>&</sup>lt;sup>7</sup>The original preregistration is visible at [**REDACTED**]. We include a blinded copy of the pre-analysis plan in the SI.

Figure 5: Effects of Heavy Police Presence on Violence Perception



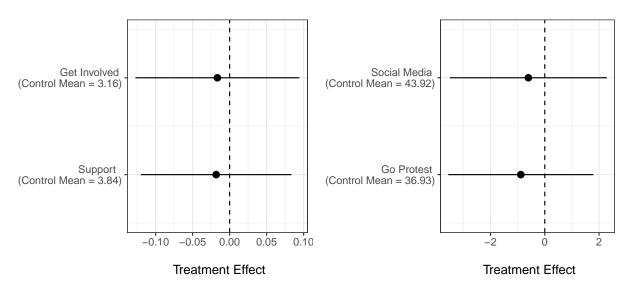
Treatment Effect (Treated - Control, on 5-point Likert Scale)

scale, this treatment effect is similar in size to the baseline difference between seniors (over 60) and other respondents on this question (.17 points) and to the differences between white and non-white respondents (.22 points) in their perceptions of protesters' troublemaking; both age and race are often thought of as key moderators of policing and protest opinion (Robinson, 1970; Carey and Cisneros, 2023).

We see similar effects for the violent intentions measure, which shows that armed police increase the likelihood that protesters are perceived to have "violent intentions" by .21 points on a 1-5 scale. We also find that the presence of armed police significantly increases the perception of violence by 0.15 points on a 1-5 scale. These effects are relatively small but notable given the limited nature of the treatment (a sentence and photo in one news article).

Figure 6 displays the difference-in-means tests for the outcomes on support of BLM protests like the one shown in the vignette. The left panel displays outcomes measured on a 1-5 scale, while the right panel plots outcomes with a 0-100 scale. Here, we do not see clear evidence to support Hypothesis 2. The point estimates show small but non-statistically-significant shifts in the direction predicted by the hypothesis (that the presence of armed

Figure 6: Effects of Police Presence on Support for BLM Protesters



police substantively reduces (1) willingness to get involved with a similar group, (2) willingness to attend a similar protest, (3) willingness to post something positive about a similar protest on social media, and (4) support for these protesters). This pattern could indicate that people have strong pre-existing attitudes about such protests that are hard to shift with a single vignette.

Section 7 of the Supporting Information presents further robustness tests. Combining the survey measures into a single index measure for hypothesis 1 (perceived protest violence) and hypothesis 2 (support for the protesters) yields similar estimates: a heavy police response significantly increases respondents' perceptions of violence and does not significantly reduce their support for the movement (though the point estimates are again in the expected direction).

Taken together, these results show that protests with a heavy police response are more likely to be perceived as violent, though a single instance of police response may not shift overall support for protest movement actions. Regarding the generalizability of these findings, we tried to maximize our external validity by using photos and details from real news coverage of protests in Baltimore after the police killing of Freddie Gray (Burton, N.d.). The experiment was thus designed to resemble actual news coverage of BLM, such as news

consumers might see after protests. Further, we expect our findings to travel beyond the immediate time period of this survey experiment. That we found similar results in a pilot study during an earlier (Fall 2019) period supports this point.<sup>8</sup> In addition, BLM news coverage was at a low ebb during the 2019 pilot, which addresses the related concern that our findings depend on the presence of salient news about violence between police and protesters (as was the case in 2022).

Finally, while our study is based on Black Lives Matter protests, we do not think our results are unique to this movement. Variation in protest policing is not unique to BLM or the United States (Della Porta and Reiter, 1998), and we expect armed police to contribute to perceptions of protest violence beyond this particular movement and context.

### 4.3 Racial Heterogeneity: Who Responds to Police Cues?

Our main pre-registered hypotheses are about average effects of protest-policing imagery on people's reactions to protest events. But it is possible that some people are particularly likely to react to police cues; for example, people who hold the police in high regard may trust that police responses are proportionate to the threat posed by protesters and thus be especially likely to infer protester violence when they see heavy police deployments and tactics. People who distrust the police may not reach the same conclusions.

In this section, we look for heterogeneity in experimental treatment effects. Because we did not pre-register this test or design the study with it in mind, it should be considered exploratory. We focus here on racial differences in response to the experimental treatment condition, given well-established differences in how people experience policing and view the police along racial lines (Tuch and Weitzer, 1997; Jefferson, Neuner and Pasek, 2021). We do not have direct measures of respondents' pre-existing attitudes towards police, but we expect that Black survey respondents will on average have lower trust in police than white respondents. We thus expect that Black respondents may be less likely to follow police cues

<sup>&</sup>lt;sup>8</sup>The details of the pilot study are reported in the SI.

Treatment Effect Heterogeneity by Race

IntentionsViolent

EventViolent

CauseTrouble

Treatment Effect Heterogeneity by Race

Group

Black

Other

White

0.4

0.2

Treatment Effect

Figure 7: Racial Heterogeneity in Effects on Perceptions of Violence

and infer from images of armed police that a protest was violent.

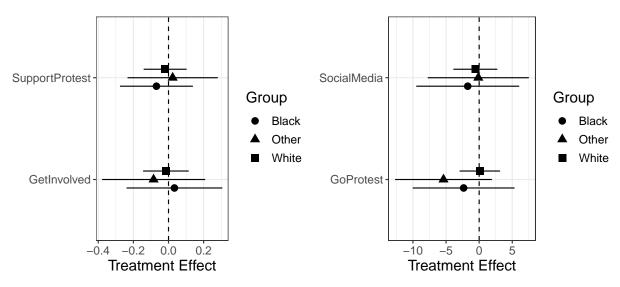
0.0

-0.2

Figure 7 presents experimental effects by race for our three measures of protest perceptions.<sup>9</sup> Indeed, white survey takers appear quite responsive to images of a heavy police response, showing clear and precise increases in beliefs that protesters had violent intentions, that the event was violent, and that protesters were out to cause trouble. Black respondents appear non-responsive to the heavy policing cue, with essentially no difference between treatment and control in their perceptions of protester violence. Across all three outcome measures, there appears to be a large difference between Black respondents' treatment effects and those for the rest of the sample, though only for the "violent intentions" measure does that group difference reach conventional levels of statistical significance. We report this pattern with caution, as the study was not designed to be powered for subgroup analyses and interactions of this type, but consider it suggestive evidence of heterogeneity.

<sup>&</sup>lt;sup>9</sup>The racial-identity question included in the survey allowed respondents to select any racial/ethnic categories with which they identified, including allowing for multiple selections. For this plot and the tests described in this section, we divide the sample into people who selected only "White, not Hispanic" ("White" on the plot, 2006 respondents), those who selected only "African American or Black" ("Black" on the plot, 331 respondents), and everyone else, including those who selected "Hispanic or Latino," "Asian American," any other category, or multiple categories ("Other" on the plot, 373 respondents).

Figure 8: Racial Heterogeneity in Effects on Protest Support



We also look for heterogeneity in effects on our "protest-support" outcome measures, though we have less clear predictions for these measures. One prediction builds on our interpretation in Figure 7: namely, that white respondents are more likely to react strongly to images of armed police, and thus more likely than non-white respondents to reduce their support for the movement. Another prediction is that treated Black respondents are more likely to reduce their support for the movement: if Black respondents are more likely to be afraid of the police than non-Black respondents, they may be less willing to get involved with, attend, and express support for protests with a heavy police response due to fears of police violence. Or, as we see in the full dataset, protest support may be sticky and unlikely to move in response to a single protest incident. These stories point in different directions and yield less clear predictions for treatment effect heterogeneity on our measures of support.

Figure 8 displays treatment effects by race on our four measures of protest support. In line with the cross-cutting stories described above, we do not see clear patterns of racial differences in response to the heavy police presence cue. If anything, it appears that Black respondents may become slightly less willing to attend a protest after receiving the heavy policing cue (consistent with fears of police violence), but these differences are small and noisily-estimated.

## 5 Conclusion

In early 2023, Memphis police fatally beat Tyre Nichols during a traffic stop. In the wake of his death, news stories trickled out about the details of the stop and about the imminent release of police body-camera footage of the beating. As Memphis officials prepared to release the footage on a Friday evening in late January, police departments across the country called up large groups of officers and prepared riot gear and other militarized equipment (Pegues, 2023; Zraick, 2023). With this police mobilization, media coverage of the situation rapidly became about the anticipated violence of the protesters who would turn out after the video's release. News stories and social media images included photos of officers lining up and preparing for a long night of protest policing. After an evening of largely peaceful protests, news coverage reported on those peaceful events while continuing to stoke concerns of potential violence (Heyward, 2023; Bennett and Cuevas, 2023; Sadowski, Lee and Hind, 2023). Why, after an event of extreme violence by police officers, was the public conversation so thoroughly focused on hypothetical protester violence?

We believe, at least in part, that this pattern emerged because police mobilizations can help to frame media coverage and public perceptions of protests. Large deployments of police imply that there is something to defend against, and can thus lead members of the public to believe that protesters are violent and dangerous even in the absence of violent protest tactics. In other words, we think the chain of events after Tyre Nichols' death represents a broader phenomenon in which heavy protest policing can create the perception of protest violence.

In this paper, we present an original dataset of over one thousand BLM protests between 2014 and 2017. With this dataset, we demonstrate that the police pursued strikingly varied responses to these protests, and that observed protest characteristics explain only a fraction of this variation. These findings suggest, first, that police departments exercised discretion in their response to the demonstrations. When coupled with the largely peaceful nature of the protests, these findings also suggest that the police pursued a disproportionately militarized

and active response to BLM, an observation which finds additional support in more recent data on protest interventions (ACLED, 2020).

In the second part of this paper, we build on these insights to examine whether heavy protest policing can contribute to perceptions of violence and depress support for BLM protests. Our survey experiment shows that when a photo of armed police accompanies a report of a protest, respondents are more likely to describe the protest as violent, and more likely to ascribe violent and trouble-making intentions to participants. Our findings suggest that a heavy police presence can create the perception of violence, regardless of the behavior of protesters, and that these results are the strongest among white respondents.

This paper makes several contributions to research on BLM, social movements, nonviolence, and protest policing. First, we make a substantive contribution to the study of BLM by presenting a police-centered explanation for public perceptions of BLM protests. Empirically, we present an original dataset that researchers can use to explore various aspects of the movement. The dynamic nature of digital news and social media means that it can be difficult to reconstruct what happened at protests years after they took place. Researchers working with current datasets about recent BLM protests may thus find it useful to refer to this dataset on earlier protests to learn about continuity or change within the movement.

Second, our results join recent work on the effects of media framing and protester identity on perceptions of violence in social movements (Manekin and Mitts, 2021; Hsiao and Radnitz, 2021; Arora, Phoenix and Delshad, 2019). Our findings show that the police can play a similar role in the construction of perceptions of violence, and underscore the broader point that these perceptions are subjectively shaped. Future work might bring these experimental findings into conversation and ask, for instance, how variation in policing and the racial or partisan identities of protesters can impact perceptions of protest violence. Alternatively, researchers might investigate the conditions under which a heavy police presence creates the perception of violent and trouble-making protesters versus public sympathy for the movement (Wasow, 2020).

Third, and building on this point, our findings highlight that perceptions of nonviolence depend on more than protesters' use of violent tactics. This point is significant for the study of nonviolent resistance (Chenoweth and Stephan, 2011; Nepstad, 2015; Chenoweth and Cunningham, 2013), and suggests, in particular, that scholars should be attuned to the potential for differences between actual and perceived violence, and to the role of the police in shaping these perceptions. Social movement actors, too, should be attuned to this possibility: if nonviolence is a more effective means of social and political change, then interactions with the police take on additional strategic importance.

Finally, our findings contribute to theoretical and practical literatures on protest policing. On a theoretical front, we highlight that the police should be viewed as important strategic actors in protests and social movements. While much of this literature focuses on the interaction between policing and protesters (Earl, Soule and McCarthy, 2003; Earl and Soule, 2006; McAdam, 1983; Williamson, Trump and Einstein, 2018), we emphasize instead the impact of policing on public opinion about protests. Specifically, our results present the police as strategic and influential actors in the construction of broader narratives about social movements.

From a policy perspective, our findings suggest that political actors may wish to incorporate public opinion effects into their decisions about protest policing. In the wake of the 2020 protests following George Floyd's death, many city governments have considered or passed rules about police use of force or of specific weapons at protests: Boston restricted the use of tear gas and rubber bullets, while Columbus passed a law stating that officers cannot inflict pain to punish or deter nonviolent protesters and must have their names clearly visible on their riot gear (Services, 2021; Bush, 2022). These policies are clear responses to cases of immediate physical harm done to protesters in these cities. But our findings suggest that cities may also want to constrain the political impact of protest policing on broader movements. Police arriving in riot gear (even with their names visible) at a nonviolent protest can dramatically shift the public perception of that event, even without any escalation by protesters.

As such, police departments may have the opportunity to strategically use their discretion to deploy large and militarized forces in ways that discredit protesters with whom they disagree. Just as top-down directives can limit harsh street-level policing tactics (Mummolo, 2018), policies requiring clear justification and documentation of heavy police deployments and tactics at protests could limit their discretionary use and their political ramifications.

## References

ABC. 2020. "Some protesters take issue with police kneeling, calling it 'PR stunt'.".

**URL:** https://abcnews.go.com/US/protesters-issue-police-kneeling-calling-pr-stunt/story?id=71067237

ACLED. 2020.

**URL:** https://acleddata.com/2020/09/03/demonstrations-political-violence-in-america-new-data-for-summer-2020/

Arora, Maneesh, Davin L Phoenix and Archie Delshad. 2019. "Framing police and protesters: assessing volume and framing of news coverage post-Ferguson, and corresponding impacts on legislative activity." *Politics, Groups, and Identities* 7(1):151–164.

Arves, Stephen, Kathleen Gallagher Cunningham and Caitlin McCulloch. 2019. "Rebel tactics and external public opinion." *Research & Politics* 6(3):2053168019877032.

URL: https://doi.org/10.1177/2053168019877032

Bennett, Geoff and Karina Cuevas. 2023. "Memphis prepares for protests as video of police beating Tyre Nichols is released.".

 $\begin{tabular}{ll} \textbf{URL:} & https://www.pbs.org/newshour/show/memphis-prepares-for-protests-as-video-of-police-beating-tyre-nichols-is-released \end{tabular}$ 

Brown, Danielle K. and Rachel R. Mourão. 2022. "No Reckoning for the Right: How Political Ideology, Protest Tolerance and News Consumption Affect Support Black Lives Matter Protests." *Political Communication* 39(6):737–754.

URL: https://doi.org/10.1080/10584609.2022.2121346

Buchanan, Larry, Quoctrung Bui and Jugal Patel. 2020. "Black Lives Matter May Be the Largest Movement in U.S. History.".

**URL:** https://www.nytimes.com/interactive/2020/07/03/us/george-floyd-protests-crowd-size.html?

Burton, Andrew. N.d. "Rally Held In Baltimore Day After Charges Announced Against Officers Involved In Freddie Gray Death." *Getty Images*. Forthcoming.

**URL:** https://www.gettyimages.com/detail/news-photo/protesters-march-from-city-hall-to-the-sandtown-news-photo/471998638

Bush, Bill. 2022. "Columbus City Council unanimously OKs limits on police use of force against protesters.".

URL: https://www.dispatch.com/story/news/politics/2022/06/07/columbus-police-use-force-limited-protesters-city-law/7536406001/

Capps, Kriston. 2014. "Across the U.S., a Moment of Silence for Ferguson." Bloomberg CityLab .

**URL:** https://www.bloomberg.com/news/articles/2014-08-15/across-the-u-s-a-moment-of-silence-for-ferguson

Carey, Tony E. and Ángel Saavedra Cisneros. 2023. "Policing Protest: An Examination of Support for Police Suppression of Protest." PS: Political Science & Politics pp. 1–6.

Cheng, Tony. 2021. "Social media, socialization, and pursuing legitimation of police violence." Criminology 59(3):391–418.

Chenoweth, Erica and Jeremy Pressman. 2020. "This Summer's Black Lives Matter Protesters Were Overwhelmingly Peaceful, Our Research Finds.".

**URL:** https://www.washingtonpost.com/politics/2020/10/16/this-summers-black-lives-matter-protesters-were-overwhelming-peaceful-our-research-finds/

Chenoweth, Erica and Kathleen Gallagher Cunningham. 2013. "Understanding nonviolent resistance: An introduction." *Journal of Peace Research* 50(3):271–276.

Chenoweth, Erica and Maria J Stephan. 2011. Why civil resistance works: The strategic logic of nonviolent conflict. Columbia University Press.

Chenoweth, Erica and Maria J Stephan. 2014. "Drop your weapons: When and why civil resistance works." Foreign Aff. 93:94.

Civiqs. 2023. "Black Lives Matter.".

URL:  $https://civiqs.com/results/black_lives_matter?uncertainty = true annotations = true zoom In = true party = Independent$ 

Collins, Jon. 2014. "Ferguson memorial turns into protest in Minneapolis." MPRNews. URL: https://www.mprnews.org/story/2014/08/15/minneapolis-vigil-becomes-protest

Consortium, Crowd Counting. 2023. "Black Lives Matter protest database.".

**URL:** https://sites.google.com/view/crowdcountingconsortium/home

Dahlum, Sirianne, Jonathan Pinckney and Tore Wig. 2022. "Moral Logics of Support for Nonviolent Resistance: Evidence From a Cross-National Survey Experiment." Comparative Political Studies.

Davenport, Christian. 2007. "State repression and political order." Annu. Rev. Polit. Sci. 10:1–23.

Davenport, Christian, Rose McDermott and David Armstrong. 2018. Protest and police abuse: Racial limits on perceived accountability. In *Police abuse in contemporary democracies*. Springer pp. 165–192.

Davenport, Christian, Sarah A Soule and David A Armstrong. 2011. "Protesting while black? The differential policing of American activism, 1960 to 1990." *American Sociological Review* 76(1):152–178.

Della Porta, Donatella and Herbert Reiter. 1998. Policing Protest: The Control of Mass Demonstrations in Western Democracies. Vol. 6 University of Minnesota Press.

Drakulich, Kevin and Megan Denver. 2022. "The Partisans and the Persuadables: Public

- Views of Black Lives Matter and the 2020 Protests." *Perspectives on Politics* 20(4):1191–1208.
- Earl, Jennifer, Sarah A Soule and John D McCarthy. 2003. "Protest under fire? Explaining the policing of protest." *American sociological review* pp. 581–606.
- Earl, Jennifer and Sarah Soule. 2006. "Seeing blue: A police-centered explanation of protest policing." *Mobilization: An International Quarterly* 11(2):145–164.
- Edwards, Pearce and Daniel Arnon. 2019. "Violence on Many Sides: Framing Effects on Protest and Support for Repression." *British Journal of Political Science* pp. 1–19.
- Enos, Ryan D, Aaron R Kaufman and Melissa L Sands. 2019. "Can violent protest change local policy support? Evidence from the aftermath of the 1992 Los Angeles riot." *American Political Science Review* 113(4):1012–1028.
- Feinberg, Matthew, Robb Willer and Chloe Kovacheff. 2020. "The activist's dilemma: Extreme protest actions reduce popular support for social movements." *Journal of personality and social psychology* 119(5):1086.
- FiveThirtyEight. 2020. "How Americans Feel About George Floyd's Death And The Protests.".
  - **URL:** https://fivethirtyeight.com/features/how-americans-feel-about-george-floyds-death-and-the-protests/
- Foran, Clare. 2015. "A Year of Black Lives Matter." The Atlantic .
  - $\mathbf{URL:}\ https://www.theatlantic.com/politics/archive/2015/12/black-lives-matter/421839/12/black-lives-matter/42180/12/black-lives-matter/42180/12/black-lives-matter/42180/12/black-lives-matter/42180/12/black-lives-ma$
- Heyward, Giulia. 2023. "Mostly peaceful protests held across the U.S. after release of Tyre Nichols footage.".
  - $\label{eq:URL:https://www.npr.org/2023/01/27/1152255708/memphis-police-killing-tyre-nichols-protests$

- Hsiao, Yuan and Scott Radnitz. 2021. "Allies or agitators? How partisan identity shapes public opinion about violent or nonviolent protests." *Political Communication* 38(4):479–497.
- Huey, Laura and Danielle Hryniewicz. 2012. ""We Never Refer to Ourselves as a Lobby Group Because 'Lobby Group'Has a Different Connotation": Voluntary Police Associations and the Framing of Their Interest Group Work." Canadian Journal of Criminology and Criminal Justice 54(3):287–308.
- Huff, C. and D. Kruszewska. 2016. "Banners, Barricades, and Bombs: The Tactical Choices of Social Movements and Public Opinion." Comparative Political Studies pp. 1–35.
  URL: <a href="http://cps.saqepub.com/cqi/doi/10.1177/0010414015621072">http://cps.saqepub.com/cqi/doi/10.1177/0010414015621072</a>
- Jefferson, Hakeem, Fabian G. Neuner and Josh Pasek. 2021. "Seeing Blue in Black and White: Race and Perceptions of Officer-Involved Shootings." *Perspectives on Politics* 19(4):1165–1183.
- Kilgo, Danielle K and Summer Harlow. 2019. "Protests, media coverage, and a hierarchy of social struggle." The International Journal of Press/Politics 24(4):508–530.
- Kilgo, Danielle and Rachel R. Mourão. 2021. "Protest Coverage Matters: How Media Framing and Visual Communication Affects Support for Black Civil Rights Protests." Mass Communication and Society 24(4):576–596.
- Lowery, Wesley. 2016. They Can't Kill Us All: Ferguson, Baltimore, and a New Era in America's Racial Justice Movement. Hachette UK.
- Lucas, Scott. 2014. "What Every Police Department Could Learn From the Black Lives Matter Cop.".
  - URL: https://sanfran.com/what-every-police-department-could-learn-the-black-lives-matter-cop

- Manekin, Devorah and Tamar Mitts. 2021. "Effective for Whom? Ethnic Identity and Nonviolent Resistance." American Political Science Review pp. 1–20.
- McAdam, Doug. 1983. "Tactical Innovation and the Pace of Insurgency." American Sociological Review 48(6):735–754.
- Mummolo, Jonathan. 2018. "Modern police tactics, police-citizen interactions, and the prospects for reform." *The Journal of Politics* 80(1):1–15.
- Muñoz, Jordi and Eva Anduiza. 2019. "If a fight starts, watch the crowd': The effect of violence on popular support for social movements." *Journal of Peace Research* 56(4):485–498.
- Naunov, Martin. 2024. "The Effect of Protesters' Gender on Public Reactions to Protests and Protest Repression." American Political Science Review pp. 1–17.
- Nepstad, Sharon Erickson. 2015. "Nonviolent Resistance Research."." Mobilization: An International Quarterly 20(4):415–26.
- NPR. 2020. "Protester Knocked Down By Buffalo Police Leaves The Hospital Nearly One Month Later.".
  - $\begin{tabular}{ll} \textbf{URL:} & https://www.npr.org/sections/live-updates-protests-for-racial-justice/2020/06/30/885780550/protester-knocked-down-by-buffalo-police-leaves-the-hospital-nearly-one-month-la\\ \end{tabular}$
- O'Connor, Ema. 2022. "Police Departments Are Making Their Own "Cops" Videos Counteracting Police Brutality Depicted On Social Media." Buzzfeed.
  - $\mathbf{URL:}\ https://www.buzzfeednews.com/article/emaoconnor/youtube-police-departments$
- Orazani, Nima and Bernhard Leidner. 2019. "The power of nonviolence: Confirming and explaining the success of nonviolent (rather than violent) political movements." *European Journal of Social Psychology* 49(4):688–704.

Page, Joshua. 2011. The Toughest Beat. Oxford University Press.

Peay, Periloux and Tyler Camarillo. 2021. "No Justice! Black Protests? No Peace: The Racial Nature of Threat Evaluations of Nonviolent BlackLivesMatter Protests." Social Science Quarterly (102):198–208.

Pegues, Jeff. 2023. "Police brace for protests over Tyre Nichols arrest video.".

 $\begin{tabular}{ll} \textbf{URL:} & \textit{https://www.cbsnews.com/video/police-brace-for-protests-over-tyre-nichols-arrest-video/x} \\ \hline \end{tabular}$ 

Phelps, Michelle S and Amber M Hamilton. 2021. "Visualizing Injustice or Reifying Racism? Images in the Digital Media Coverage of the Killing of Michael Brown." Sociology of Race and Ethnicity p. 23326492211015696.

Reny, Tyler T. and Benjamin J. Newman. 2021. "The Opinion-Mobilizing Effect of Social Protest against Police Violence: Evidence from the 2020 George Floyd Protests." American Political Science Review 115(4):1499–1507.

Reynolds-Stenson, Heidi. 2018. "Protesting the police: anti-police brutality claims as a predictor of police repression of protest." *Social Movement Studies* 17(1):48–63.

Robinson, Alisa. 2017. "Black Lives Matter protest database.".

**URL:** https://elephrame.com/textbook/BLM/chart

Robinson, John P. 1970. "Public reaction to political protest: Chicago 1968." *Public Opinion Quarterly* 34(1):1–9.

Sadowski, Alicia, Jane Lee and Helena Hind. 2023. "Fox News fearmongered about riots following footage release of Tyre Nichols' killing. Protests were mostly peaceful.".

URL: https://www.mediamatters.org/fox-news/fox-news-fearmongered-about-riots-following-footage-release-tyre-nichols-killing-protests

- Services, WBUR News Wire. 2021. "Janey Signs Measure Restricting Boston's Use Of Tear Gas, Rubber Bullets.".
  - URL: https://www.wbur.org/news/2021/05/13/boston-tear-gas-rubber-bullet-restrictions
- Sieg, Holger and Yu Wang. 2013. "The impact of unions on municipal elections and urban fiscal policies." *Journal of Monetary Economics* 60(5):554–567.
- Siegel, David A. 2011. "When Does Repression Work? Collective Action in Social Networks." The Journal of Politics 73(4):993–1010.
- Simpson, Brent, Robb Willer and Matthew Feinberg. 2018. "Does Violent Protest Backfire? Testing a Theory of Public Reactions to Activist Violence." Socius 4.
- Soule, Sarah and Christian Davenport. 2009. "Velvet glove, iron fist, or even hand? Protest policing in the United States, 1960-1990." Mobilization: An International Quarterly 14(1):1–22.
- Steinert-Threlkeld, Zachary C., Alexander M. Chan and Jungseock Joo. 2022. "How State and Protester Violence Affect Protest Dynamics." *The Journal of Politics* 84(2):798–813.
- Tuch, Steven A and Ronald Weitzer. 1997. "Trends: Racial differences in attitudes toward the police." The Public Opinion Quarterly 61(4):642–663.
- Wasow, Omar. 2020. "Agenda seeding: How 1960s black protests moved elites, public opinion and voting." *American Political Science Review* 114(3):638–659.
- Williamson, Vanessa, Kris-Stella Trump and Katherine Levine Einstein. 2018. "Black Lives Matter: Evidence that Police-Caused Deaths Predict Protest Activity." Perspectives on Politics 16(2):400–415.
- Young, Lauren E. 2019. "The Psychology of State Repression: Fear and Dissent Decisions in Zimbabwe." *American Political Science Review* 113(1):140–155.

Zraick, Karen. 2023. "Cities across the U.S. are bracing for protests once the police video is released.".

 $\textbf{URL:}\ https://www.nytimes.com/2023/01/26/us/tyre-nichols-protests-cities.html$